ON-WALL MOUNTING

The **ci30** in-wall is converted to an elegant onwall with the optional sleeve and wall bracket



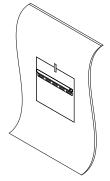






Please heed all safety warnings (see pages 10 & 11)

1.

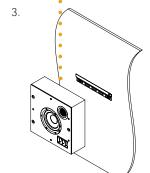


Place on-wall template level on wall and mark out fixing positions

2.



Fix first part of the bracket to the wall using fixings provided

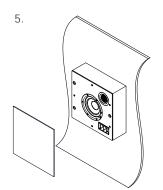


Attached second part of bracket to the rear of the speaker

4.

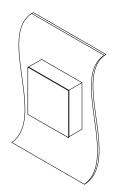


Place the speaker with bracket attached to the rear onto the bracket on the wall



Place magnetic grille on speaker

6.



Your installation is complete